FOR OFFICIAL USE			

# X008/301

NATIONAL QUALIFICATIONS 2007 THURSDAY, 17 MAY 1.00 PM - 3.30 PM

BIOTECHNOLOGY HIGHER

Fill	in these boxes and read what is printed below.	
Ful	I name of centre	Town
Foi	rename(s)	Surname
Da	te of birth	
	ay Month Year Scottish candidate number	Number of seat
	CTION A (30 marks)	
	tructions for completion of <b>Section A</b> are given on page to this section of the examination you must use an <b>HB pen</b>	
SE	CTION B and SECTION C (100 marks)	
1	(a) All questions should be attempted.	
	(b) It should be noted that in Section C questions 1 an	d 2 each contain a choice.
	(c) Question 8 is on pages 24, 25 and 26. Question 9 28 and 29. Pages 26 and 27 are fold-out pages.	is on page 27 and Question 10 is on pages
2	The questions may be answered in any order but all provided in this answer book, and must be written clear	
3	Additional space for answers will be found at the end supplementary sheets may be obtained from the invigila cover of this book.	
4	The numbers of questions must be clearly inserted space.	with any answers written in the additional
5	Rough work, if any should be necessary, should be w when the fair copy has been written. If further space is work may be obtained from the invigilator.	



Before leaving the examination room you must give this book to the invigilator. If you do not, you



may lose all the marks for this paper.

6

#### **SECTION A**

### Read carefully

- 1 Check that the answer sheet provided is for **Biotechnology Higher (Section A)**.
- 2 For this section of the examination you must use an **HB pencil** and, where necessary, an eraser.
- 3 Check that the answer sheet you have been given has **your name**, **date of birth**, **SCN** (Scottish Candidate Number) and **Centre Name** printed on it.
  - Do not change any of these details.
- 4 If any of this information is wrong, tell the Invigilator immediately.
- 5 If this information is correct, **print** your name and seat number in the boxes provided.
- 6 The answer to each question is **either** A, B, C or D. Decide what your answer is, then, using your pencil put a horizontal line in the space provided (see sample question below).
- 7 There is **only one correct** answer to each question.
- 8 Any rough working should be done on the question paper or the rough working sheet, **not** on your answer sheet.
- 9 At the end of the exam, put the answer sheet for Section A inside the front cover of this answer book.

## **Sample Question**

What name is given to a culture of micro-organisms which contains more than one species of organisms?


- A Mixed
- B Pure
- C Simple
- D Complex

The correct answer is **A**—Mixed. The answer **A** has been clearly marked in **pencil** with a horizontal line (see below).



#### Changing an answer

If you decide to change your answer, carefully erase your first answer and using your pencil, fill in the answer you want. The answer below has been changed to  $\mathbf{D}$ .

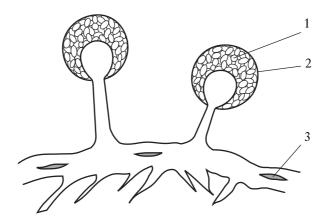


[X008/301] Page two

#### **SECTION A**

### All questions in this Section should be attempted.

1. The following diagram represents *Mucor*.



Which line in the table below identifies correctly the structures labelled 1, 2 and 3?

,	1	2	3
A	sporangium	spore	nucleus
В	spore	sporangium	nucleus
С	nucleus	sporangium	spore
D	nucleus	spore	sporangium

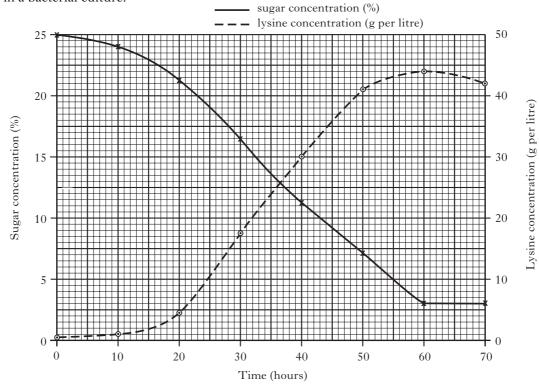
- **2.** Which of the following are required for glycolysis?
  - A Oxygen and ATP
  - B Water and ATP
  - C Enzymes and oxygen
  - D ATP and enzymes

- **3.** A bacterial culture contains 10 000 cells. If the doubling time for this bacterium is 30 minutes, how many cells will be present after 3 hours?
  - A 60 000
  - B 80 000
  - C 320 000
  - D 640 000

[Turn over

[X008/301] Page three

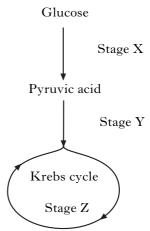
**4.** The graph below shows the results of the fermentation of sugar and the production of the amino acid lysine in a bacterial culture.



- What is the lysine concentration (g per litre) in the culture when the sugar concentration is 8%?
- A 4
- B 16
- C 34
- D 39
- **5.** Which line in the table matches a reaction site in the mitochondrion with its correct end products?

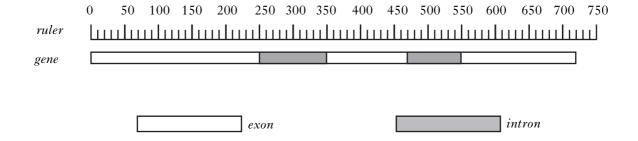
	Site of reaction in mitochondrion	End products
A	Cristae	Water and ATP
В	Cristae	CO <sub>2</sub> and ATP
С	Matrix	Water and ATP
D	Matrix	CO <sub>2</sub> and ATP

**6.** The following chart shows stages in the complete breakdown of glucose in aerobic respiration.



- At which stage, or stages, is carbon dioxide released?
- A Stages X and Z
- B Stages X and Y
- C Stages Y and Z
- D Stage Z only

7. The diagram below shows a eukaryotic gene containing introns and exons. A ruler showing sizes in base pairs is also shown.



What length is the mature mRNA transcribed from this gene?

- A 180 base pairs
- B 540 base pairs
- C 550 base pairs
- D 720 base pairs
- **8.** Which line in the table identifies correctly features of cloning vectors?

	Can add sugars	Can replicate in host cells	Can accept foreign DNA
A	Yes	No	Yes
В	No	Yes	No
С	No	Yes	Yes
D	Yes	Yes	No

**9.** A section of DNA with 1000 base pairs contains 280 thymine molecules. How many adenine, guanine and cytosine molecules does it contain?

	adenine	guanine	cytosine
A	140	110	110
В	280	220	220
С	140	220	220
D	280	720	720

**10.** The base sequence of a piece of DNA is shown below.

#### CGCTATCG

During DNA replication a substitution mutation took place.

Which of the following sequences represents correctly the mRNA produced from the mutated DNA strand?

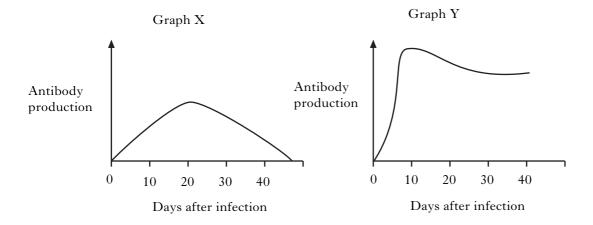
- A GCGATGGC
- B GCGAUGGC
- C GCGAUAGC
- D GCGATAGC
- 11. An operon in a bacterial chromosome is
  - A a cloned fragment of DNA
  - B a non-coding region of DNA
  - C a cluster of genes with related functions
  - D a circle of self-replicating DNA.
- **12.** Which of the following engulf bacteria?
  - A Antibodies
  - B Lymphocytes
  - C Macrophages
  - D Antigens

[Turn over

[X008/301] Page five

13. Graph X shows a child's primary response to a viral infection.

Graph Y shows the child's secondary response to infection by the same virus one year later.



Which of the following accounts for the difference in the two responses?

- A Some antibodies remain from the primary response
- B The body has gained passive resistance to the infection
- C B lymphocytes cause rapid antibody production
- D Some antigens remain from the primary response
- **14.** A volume of antibiotic was added to a broth culture of *Staphylococcus epidermidis*. Growth stopped immediately.

What further experiment could be carried out to determine whether the effect of the antibiotic was biocidal or biostatic?

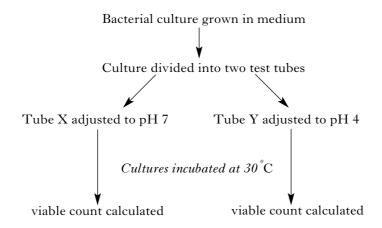
- A Add more antibiotic to the culture
- B Transfer a loopful of culture to fresh medium
- C Count the number of cells with a haemocytometer
- D Repeat the experiment with a different antibiotic

**15.** Which line in the table below identifies correctly the most suitable method for sterilising each item?

	Broth culture	Glass pipette	Plastic pipette
A	autoclave	dry heat	gamma irradiation
В	gamma irradiation	dry heat	dry heat
С	autoclave	gamma irradiation	autoclave
D	dry heat	gamma irradiation	autoclave

[X008/301] Page six

16. The experiment shown below was set up to investigate the effect of pH on growth of bacteria.



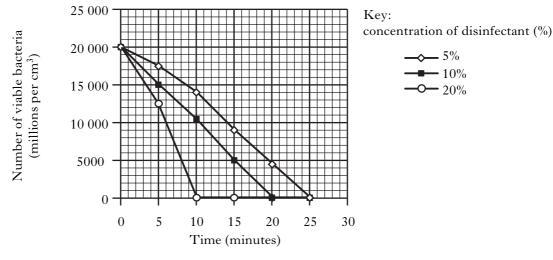
The results of the viable count are shown below.

Tube X	$3.9 \times 10^6$ cells per cm <sup>3</sup>
Tube Y	$1.2 \times 10^{7}$ cells per cm <sup>3</sup>

Which of the following statements is supported by the results?

- A The bacteria grow better in alkali conditions
- B The bacteria grow better in neutral conditions
- C The bacteria grow better in acid conditions
- D The bacteria are unaffected by changes in pH

17. The graph shows the effect of different concentrations of disinfectant on the number of viable bacteria in liquid culture.



What is the percentage of bacteria killed by 20% disinfectant after 5 minutes?

- A 25
- B 37.5
- C 62·5
- D 75

**18.** Which of the techniques below could be used to work out the total and viable counts of yeast culture?

	Total count	Viable count
A	haemocytometer	plate count
В	spectrophotometer	direct count
С	direct count	haemocytometer
D	plate count	spectrophotometer

**19.** Which line in the table below identifies correctly the order chemicals are added when carrying out a Gram stain?

	1	2	3	4
A	pink stain	alcohol	iodine	crystal violet
В	pink stain	crystal violet	alcohol	iodine
С	crystal violet	alcohol	pink stain	iodine
D	crystal violet	iodine	alcohol	pink stain

20. A bacterial culture was inoculated into tube X containing molten gelatin. A second tube (Y) containing molten gelatin received no bacteria. The gelatin in both tubes was allowed to set while the tubes were standing upright.

Both tubes were incubated overnight at  $30\,^{\rm o}\,{\rm C}$ .

The following day the tubes were tilted and the results are shown below.



Tube X

Tube Y

The culture in tube X is showing

- A evidence of secondary metabolism
- B anaerobic fermentation
- C aerobic fermentation
- D extracellular digestion.
- 21 Which of the following can **not** be used to extract cells from liquid culture?
  - A Filtration
  - B Freeze-drying
  - C Centrifugation
  - D Distillation
- **22.** Which of the following is precipitated from its solvent using chalk?
  - A Citric acid
  - B Penicillin
  - C Lysozyme
  - D Pectinase

**23.** Three methods used to immobilise enzymes are described below.

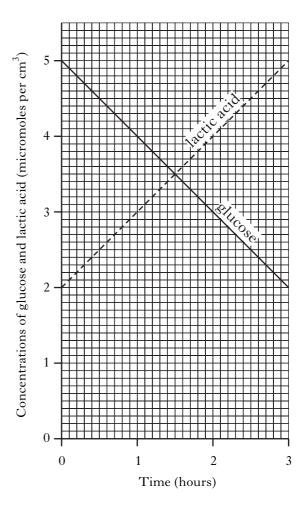
1	enzyme enclosed in sodium alginate
2	enzyme joined by covalent linkage
3	enzyme joined by non-covalent linkage

Which line in the table below identifies correctly the name of each method?

	Adsorption	Entrapment	Bonding
A	3	2	1
В	3	1	2
С	2	1	3
D	1	3	2

- **24.** Which of the following industrial applications of enzymes would be best suited to being used in an immobilised form?
  - A The conversion of glucose syrup to fructose syrup
  - B The removal of protein residues on clothing in pre-soak treatments
  - C The coagulation of milk proteins in cheese manufacture
  - D The removal of fibrin clots after a heart attack

**25.** The graph shows the changes which take place in the concentrations of glucose and lactic acid in a broth culture of bacteria.



When the glucose concentration has fallen by 40%, what increase has taken place in the concentration of lactic acid?

- A 1 micromole per cm<sup>3</sup>
- B 2 micromoles per cm<sup>3</sup>
- C 3 micromoles per cm<sup>3</sup>
- D 4 micromoles per cm<sup>3</sup>

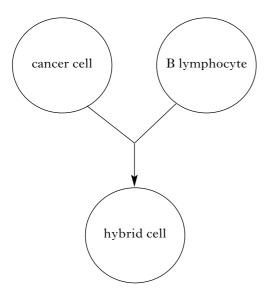
[Turn over

[X008/301] Page nine

**26.** Which line in the table below identifies correctly the use of each enzyme?

		ENZYMES				
	Pectinase	Urokinase Cellulase		Lysozyme		
A	Clarifying fruit juices	Removal of fibrin clots after heart attacks	The disruption of bacterial cell walls	Manufacture of feedstock from waste materials		
В	Removal of fibrin clots after heart attacks	Clarifying fruit juices	Manufacture of feedstock from waste materials	The disruption of bacterial cell walls		
С	Clarifying fruit juices	Removal of fibrin clots after heart attacks	Manufacture of feedstock from waste materials	The disruption of bacterial cell walls		
D	Removal of fibrin clots after heart attacks	Clarifying fruit juices	The disruption of bacterial cell walls	Manufacture of feedstock from waste materials		

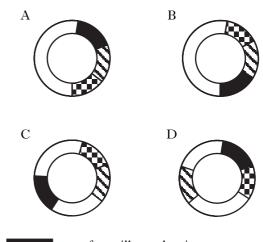
- **27.** Which of the following is used in the production of transgenic animals?
  - A Infection with Agrobacterium tumifaciens
  - B Microinjection of foreign DNA
  - C Transformation with bacterial plasmids
  - D Fusion with cell protoplasts
- **28.** The diagram below shows some of the cells involved in the production of monoclonal antibodies.



Which of the cell types in the diagram produce antibodies?

- A B lymphocyte and hybrid cell
- B B lymphocyte and cancer cell
- C Cancer cell and hybrid cell
- D B lymphocyte, cancer cell and hybrid cell

**29.** Which of the following plasmids could be used for the production of alpha–1 antitrypsin in the milk of sheep?



- gene for milk production
- gene for ampicillin resistance
- gene for alpha-1 antitrypsin production
- **30.** A biosensor contains the following components.



The signal from the transducer can be

- A electrical
- B an enzyme
- C an antibody
- D a bacterial cell.

[X008/301] Page ten

[Turn over for Section B on Page 12

#### Marks

1

1

1

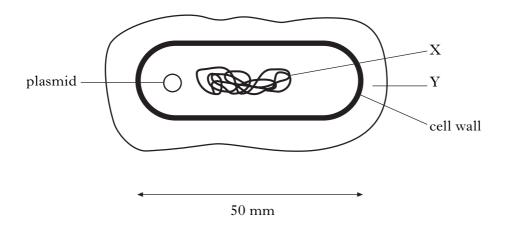
1

1

### **SECTION B**

# All questions in this Section should be attempted. All answers must be written clearly and legibly in ink.

1. The diagram below represents a bacterial cell magnified  $\times$  10000.



(a	Name	structure	$\mathbf{x}$	and	etate	ite	fun	ction

Function \_\_\_\_\_

- (b) Give an example of **one** way that structure Y protects the bacterial cell.
- (c) What advantage may bacteria gain from the presence of a plasmid?

(d) What is the actual length of the cell before magnification?

Space for calculation

(e) Name **one** structure found in a yeast cell that is **not** found in a bacterial cell.

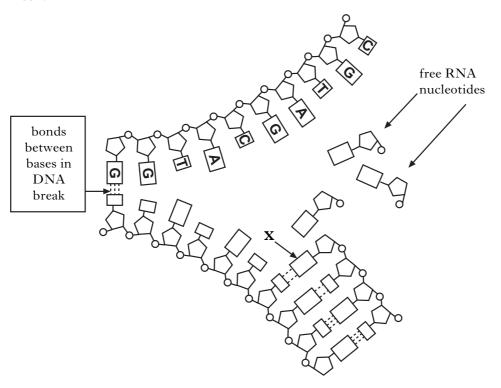
[X008/301] Page twelve

. Т	he diagram sho	ws the stages involved in the infection of a bacterial cell by a virus.	Marks
	ne diagram one	we the stages involved in the infection of a successification by	
	Stage 1	virus attaches to a bacterial cell and viral DNA enters the cell	
	Stage 2	synthesis of viral DNA	
	Stage 3		
	Stage 4	assembly of new viral particles	
	J		
		<b>↓</b>	
	Stage 5		
(0	a) (i) Comp	lete the boxes by describing what happens at stages 3 and 5.	2
	, ,	<b>two</b> substances provided by the bacterial cell during synthesis o DNA at stage 2.	f
(l		me for the type of virus that infects bacterial cells.	2
			1
(4	c) Explain why	a virus is described as a pathogen.	
			1
(6	d) Name the te	chnique a scientist would use to test for viral infection in a sample	e
			1

[Turn over

[X008/301] Page thirteen

**3.** (a) The diagram shows the synthesis of messenger RNA (mRNA) in a bacterial cell.



(i) Name base X.

(ii) In the following sentence, **underline** one of the alternatives in each pair to make the sentence correct.

 $\left\{ egin{array}{ll} Translation \\ Transcription \end{array} \right\}$  is the synthesis of mRNA from the  $\left\{ egin{array}{ll} sense \\ antisense \end{array} \right\}$ 

strand of DNA which runs in a  $\begin{pmatrix} 3' \text{ to } 5' \\ 5' \text{ to } 3' \end{pmatrix}$  direction.

(iii) Name an RNA molecule not shown in the diagram that is also involved in protein synthesis and describe its function.

Name \_\_\_\_\_

1

1

2

1

Function \_\_\_\_

\_\_\_

7	1	~		<b>L</b> .
/	VI.	a	V	RS

_		
3. (	(continued)	١
J. 1	Commueu	ı

(b) Part of an mRNA sequence is given below.

# AUGCGGCCCCCUACCGG

The table shows the anticodons for four amino acids

Anticodon	Amino acid
UAC	Met
CGG	Ala
AUG	Tyr
GCC	Arg

	Using the information given, work out the sequence of amino acids in the polypeptide produced from the mRNA sequence.	1	
(c)	What further structural changes to a bacterial polypeptide take place after its synthesis from mRNA?		

[Turn over

[X008/301] Page fifteen

Marks

- **4.** Gel electrophoresis is used to separate DNA fragments that have been cut with restriction enzymes.
  - (a) What determines where a restriction enzyme cuts a DNA molecule?

1

Figure 1 shows the sites where three different restriction enzymes cut a piece of DNA.

Figure 1

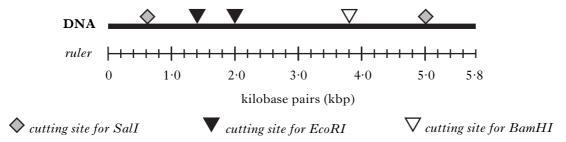
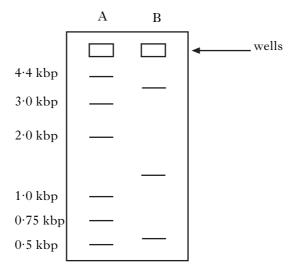


Figure 2 shows the results of electrophoresis of the DNA fragments produced by cutting with one of these enzymes.

Lane A contains marker fragments of DNA of known size. Sizes are shown to the left of the gel.

Lane B contains the cut DNA.

Figure 2



(b) (i) Using figures 1 and 2, state which enzyme was used to cut the DNA.

(ii) How many fragments would be produced if the DNA was cut with both *EcoRI* and *SalI*?

1

1

[X008/301]

DO NOT WRITE IN THIS MARGIN

4.	(co	ntinued)	Marks	WARGI
	(c)	The experiment was carried out using a 1% agarose gel. Describe how the movement of fragments would be affected if a higher concentration of agarose was used.		
	( <i>d</i> )	One of the fragments in lane B contains a gene of interest. Describe how a scientist could determine which fragment contains this gene.	1	
			2	
	(e)	Gel electrophoresis is used in DNA profiling. Give <b>one</b> application of DNA profiling.	1	
		[Turn over		

7	1	'n	v	be
1	<i>y</i> .	(A	•	$\kappa$

5. (a) The bacterium Staphylococcus aureus has the following characteristics.

Gram stain reaction	Positive
Shape	Coccus
Spore production	No
Motility	No
Catalase production	Yes
Oxidase production	No

Oxidase production	No		
ver the following questions w	using the information	in the table.	
Describe the composition of	of the cell wall of <i>Stap</i>	hylococcus aureus.	
			1
Would a suspension of <i>Sta</i> boiled at 100 °C for 15 min			
Answer			
Explanation			
			1
In the space below, draw th	ne shape of one Staphy	vlococcus aureus cell.	
			1
What evidence suggests the antibiotic penicillin?	aat Staphylococcus au	reus is susceptible to the	
			1

				DO N WRIT TH MAR	E IN
5.	(co	ntinued)	Marks		
	(b)	What are the substrates for the catalase test and for the oxidase test?			
		Catalase test	1		
		Oxidase test	1		
	(c)	What does lack of motility suggest about the cell structure of <i>Staphylococcus aureus?</i>			
			1		
		[Turn over			

**6.** (a) What type of media would be used in the situations described below?

(i) To allow growth of one type of bacteria from a mixed culture

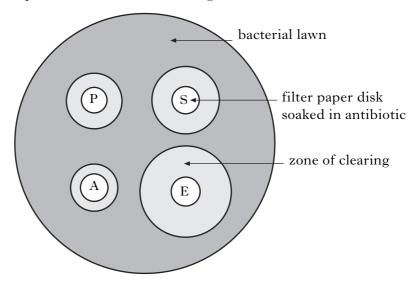
(ii) To investigate the exact nutritional requirements of one type of bacteria

(iii) To maintain bacterial stock cultures in a laboratory

3

(b) A microbiologist set up an experiment to test the antibiotic sensitivity of a bacterium. Filter paper disks soaked in identical concentrations of the antibiotics were placed on a lawn of *Streptococcus pyogenes*.

The result of the experiment is shown in the diagram.



Antibiotics

P penicillin E erythromycin

S streptomycin A augmentin

(i) Describe how a bacterial lawn is prepared.

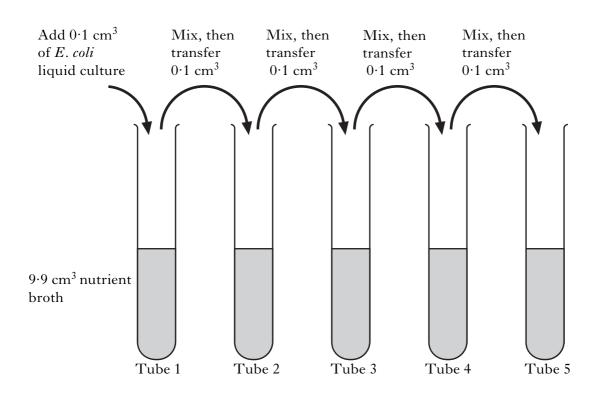
\_\_\_

2

DO NOT WRITE IN THIS MARGIN

				MARGIN
,	(1) (	· 1)	Marks	
6.	(b) (cont	inued)		
	(ii)	Name the antibiotic to which Streptococcus pyogenes is most sensitive.		
			4	
			1	
	(iii)	Suggest a reason why all four antibiotics are tested on the same plate of		
	,	Streptococcus pyogenes.		
			1	
			•	
		[Turn over		

7. A biotechnologist carried out a serial dilution of a liquid culture of E. coli using tubes containing  $9.9 \,\mathrm{cm}^3$  of nutrient broth as shown below.



(a) The culture added to Tube 1 contained  $1 \times 10^{12}$  E. coli cells per cm<sup>3</sup>. Calculate the concentration of cells per cm<sup>3</sup> in Tube 5.

Space for calculation

\_\_\_\_\_ cells per cm<sup>3</sup> 1

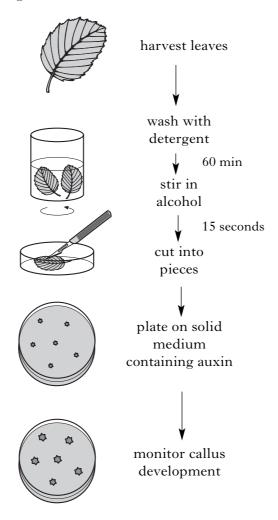
1

(b) The biotechnologist plated out samples of known volume from tubes 1 to 5. The plates were incubated, then one was selected to be used in a viable count.

What would be taken into account when selecting a plate for a viable count?

					DO NO WRITE THI MARG	E I S
7.	(con	tinue	d)	Marks		_
	(c)		biotechnologist spilled the contents of one of the tubes onto the bench, ing a biological hazard.			
		(i)	List the contents of a spillage kit suitable for clearing up a small scale spillage.			
				2		
		(ii)	Explain the difference between a hazard and a risk.			
				1		
			[Turn over			

**8.** (a) Callus tissue is produced from explants taken from plant leaves by the method shown in the diagram.



A student investigated the effect of two different concentrations of auxin on the volume of callus material produced.

The table shows the results obtained over eight days.

	Volume of callus	Volume of callus material (cm <sup>3</sup> )		
Time (days)	Low concentration auxin	High concentration auxin		
	added	added		
0	1.0	1.0		
1	1.2	1.4		
2	1.3	1.7		
3	1.5	2.6		
4	1.9	4.1		
5	2.4	6.0		
6	3.0	8.3		
7	3.9	10.6		
8	5.4	12.9		

3

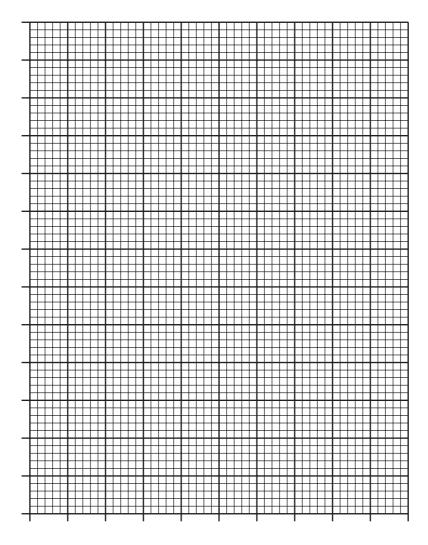
1

1

### 8. (a) (continued)

(i) Plot line graphs of volume of callus material against time for each concentration of auxin. Use appropriate scales to fill most of the graph paper.

(Additional graph paper, if required, can be found on page 37)



(ii)	Why were the leaves stirred in alcohol before being cut?

(iii) Suggest a suitable control for this experiment.

[Question 8 continues on Page twenty-six

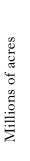
DO NOT WRITE IN THIS MARGIN

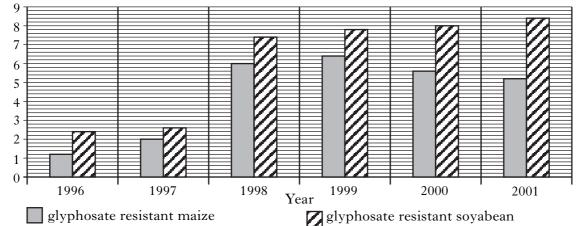
0			Marks [	MARGIN
8.		Apart from auxin, name <b>one</b> other plant growth substance used in tissue culture.		
	(a)	Cive and research for including a course in a plant quarth medium	1	
	(c)	Give <b>one</b> reason for including a carbon source in a plant growth medium.	1	
	( <i>d</i> )	State an advantage of using plant tissue culture in agriculture.		
			1	
		[Question 9 is on fold-out Page twenty-seven		

**9.** (a) A maize plant was transformed by introducing a foreign gene so that it is resistant to the herbicide glyphosate. How does the presence of the foreign gene increase herbicide resistance in the maize plant?

1

(b) Soya bean can also be transformed to be resistant to glyphosate. The graph below shows the acreage of glyphosate resistant maize and glyphosate resistant soya bean planted between 1996 and 2001.





Using data from the graph, compare the trend in the acreage of maize planted with that of soyabean.

2

2

(c) (i) Explain how the use of herbicide resistant crops affects crop production.

\_\_\_\_\_

(ii) What potential long-term disadvantage may arise from the continued use of herbicide resistant crops?

1

2

(d) Describe **two** ways in which *Bacillus thuringiensis* can be used to protect tobacco plants.

1 \_\_\_\_\_

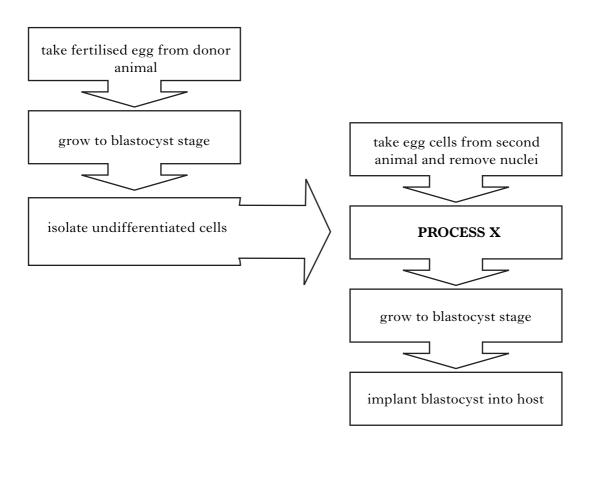
2

1

1

1

**10.** (a) The diagram below illustrates one strategy for embryo cloning.



(i) Describe process X.

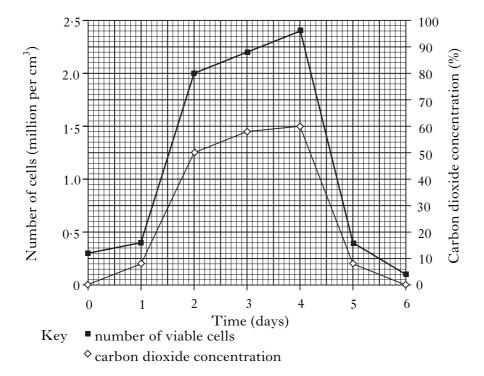
(ii) What name is given to the host into which the cell is implanted?

(b) How does somatic cell cloning differ from embryo cloning?

DO NOT

				3.6	THIS MARGIN
10.	(co	ntinu	ed)	Marks	
	(c)		ryo cloning can be used to produce stem cells.		
		(i)	Give <b>one</b> possible use for stem cells.		
				1	
		(ii)	State <b>one</b> ethical concern in relation to the use of embryonic stem cells.		
				1	
	( <i>d</i> )	Emb	ryo manipulation is another new breeding technique.		
		(i)	Describe this technique.		
				2	
		(ii)	What is the benefit of using this technique?		
				1	
			[Turn over	•	
				•	

11. A biotechnologist investigated the use of a hydrocarbon by the bacterium *Alcanivorax* by measuring the number of viable cells and the production of carbon dioxide. The results of the investigation are shown in the graph below.



(a) (i) Describe the relationship between cell number and carbon dioxide production.

(ii) By how many times greater is the rate of cell growth from day 1 to day 2 than from day 0 to day 1?

Space for calculation

1

1

### Marks

# 11. (continued)

(b) The table shows the hydrocarbon concentration in the medium from day 0 to day 6 of this experiment.

Time (days)	Hydrocarbon concentration in medium (µg/cm³)
0	160
1	138
2	117
3	75
4	64
5	0
6	0

(i) Use the table and graph to calculate the percentage of hydrocarbon consumed by the time that carbon dioxide production reached its highest level.

Space for calculation

	%	1
(ii)	Predict what would happen to the number of viable cells if more hydrocarbon was added to the medium on day 4.	
		1
(i)	The hydrocarbon is a major constituent of crude oil. Explain how <i>Alcanivorax</i> could be used for bioremediation.	
		1
(ii)	Give another example of bioremediation.	
		1

[X008/301] Page thirty-one

[Turn over


1

1

2

1

**12.** The diagram shows the structure of the hepatitis B virus.



Yeast cells have been genetically engineered to produce a vaccine against the hepatitis B virus.

(a) (i) Which part of the virus has the yeast cell been engineered to produce?

(ii) Explain why hepatitis vaccine produced in this way is considered safe.

(b) Bananas can also be genetically engineered to produce vaccine. Give **two** advantages of using vaccine produced in plants.

1 \_\_\_\_\_

2.

(c) Which cells in the body respond to vaccines?

SECTION C

Marks

### Both questions in this section should be attempted.

Note that each question contains a choice.

Questions 1 and 2 should be attempted on the blank pages which follow.

All answers must be written clearly and legibly in ink.

Supplementary sheets, if required, may be obtained from the invigilator.

Labelled diagrams may be used where appropriate.

#### 1. Answer either A or B.

- **A.** Give an account of bacterial growth in liquid culture under the following headings:
  - (a) phases of bacterial growth;

6

(b) factors affecting growth rate.

4 (10)

OR

- **B.** Give an account of immunity under the following headings:
  - (a) acquired immunity;

6

(b) role of B and T lymphocytes.

4 (10)

In Question 2 ONE mark is available for coherence and ONE mark is available for relevance.

#### 2. Answer either A or B.

**A.** Describe the components of an industrial fermenter and their functions.

(10)

OR

**B.** Describe the advantages of using laboratory models in biotechnology processing and the factors that should be considered when scaling up. (10)

[END OF QUESTION PAPER]

DO NOT
WRITE IN
THIS
MARGIN

DO NOT
WRITE IN
THIS
MARGIN

DO NOT
WRITE IN
THIS
MARGIN

[X008/301]

### ADDITIONAL GRAPH PAPER FOR USE IN QUESTION 8 (a) (i)

