

### Junior Certificate Examination 2009

# Materials Technology - Wood Ordinary Level Section A (40 Marks)

Monday, 15 June Afternoon, 2.00 to 4.00

#### **Instructions**

- (a) Answer any sixteen questions.
- **(b)** All questions carry equal marks.
- **(c)** Answer the questions in the spaces provided.
- (d) This booklet must be handed up at the end of the examination.
- (e) Write your examination number in the box provided and on all other pages used.

Examination Number:	
	<u> </u>

Centre Number		
Section	n A	
	1	
	2	
	3	
4(a) o	r (b)	
	5	
Т	otal	

## **SECTION A - 40 MARKS**

Answer any 16 questions from this section. All questions carry equal marks.

1. From the list given, identify the screw type shown.

Round Head Screw
Raised Head Screw
Countersunk Head Screw
NAME

2. Name the tool labelled A in the diagram and give its use.

NAME

OR

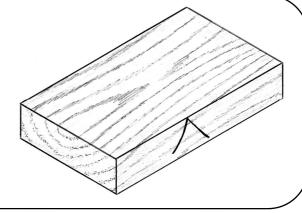
Name the tool labelled B in the diagram and give its use.

NAME

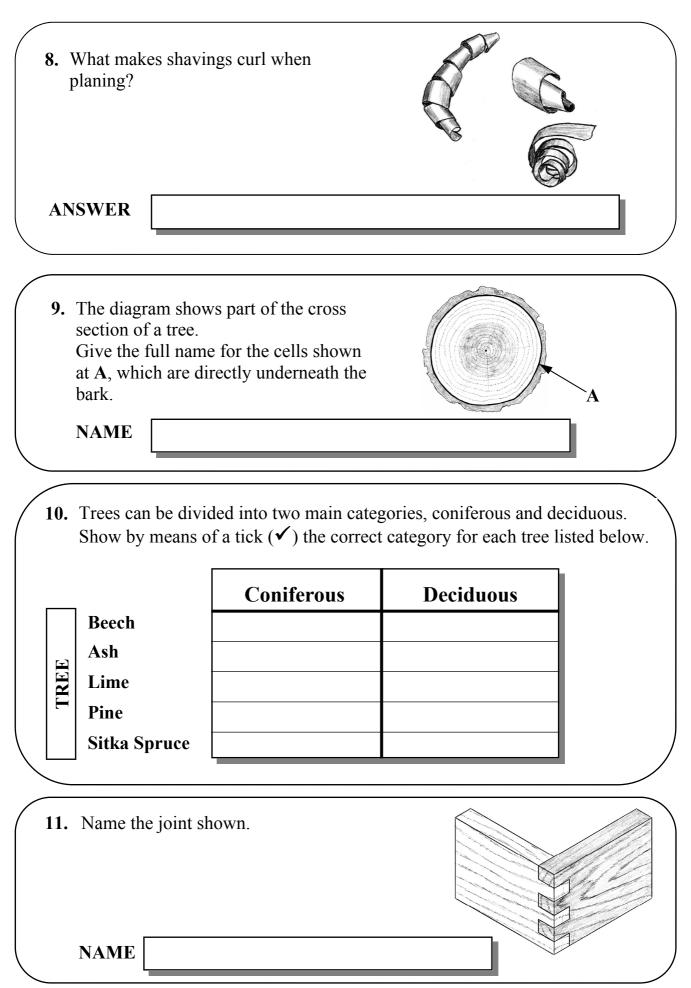
USE

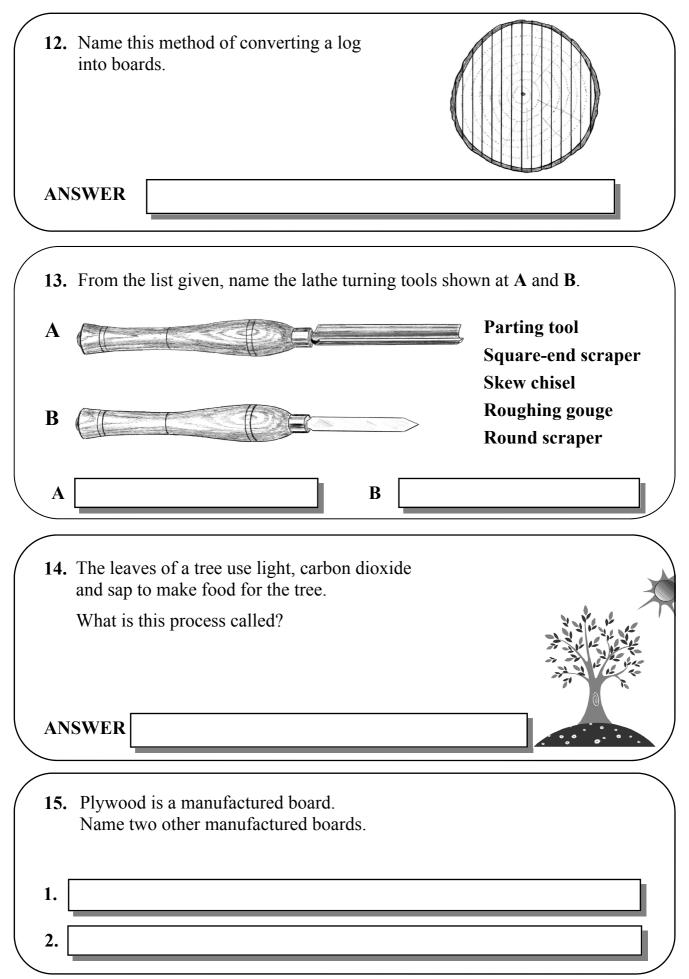
B

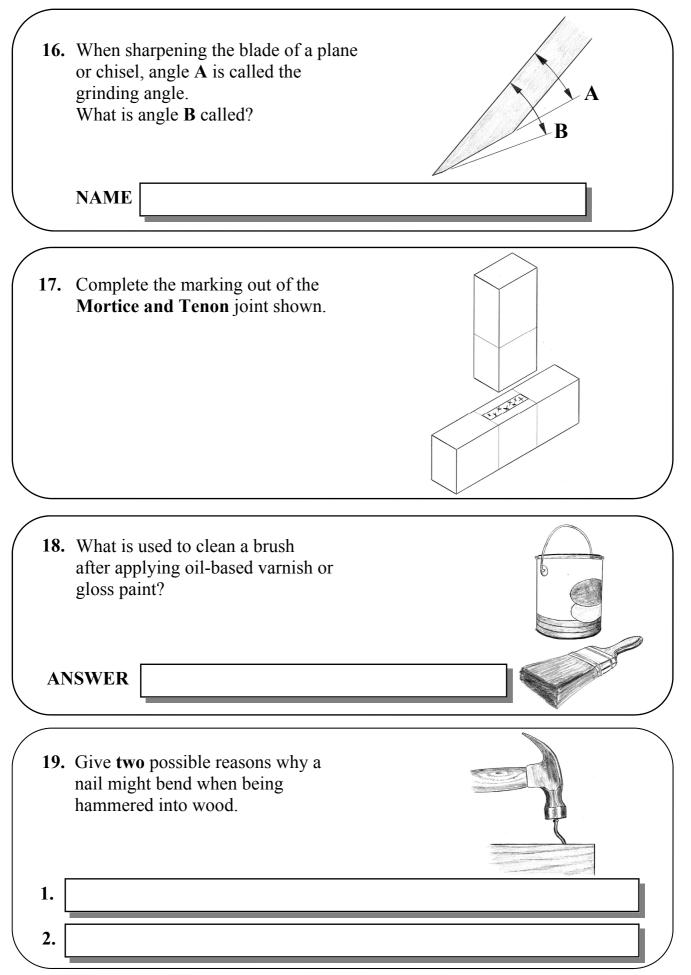
3. The diagram shows a piece of wood with a face edge mark.
Show the **face side** mark in its proper place on the sketch.



4. Name tuse.	the fitting shown and give its correct
NAME	
USE	
A	Ash Horse Chestnut Pine
TREE A	TREE B
6. Name diagram	the power tool shown in the am.
NAME	
	wo safety precautions that should be observed when sharp tools.
1.	
2.	







**20.** Give **one** advantage that a USB flash drive has over a floppy disk when storing files.



ANSWER	
--------	--

This booklet must be handed up at the end of the examination.

# Blank Page