ROLL NO.

Subject: NETWORKS AND TRANSMISSIO Code: DE57

Diplete - ET

Time: 3 Hours

JUNE 2013

Student Bounty.com PLEASE WRITE YOUR ROLL NO. AT THE SPACE PROVIDED ON EACH PAGE IMMEDIATELY AFTER RECEIVING THE QUESTION PAPER.

NOTE: There are 9 Questions in all.

- Question 1 is compulsory and carries 20 marks. Answer to Q.1 must be written in the space provided for it in the answer book supplied and nowhere else.
- The answer sheet for the O.1 will be collected by the invigilator after 45 minutes of

• Ou	uestion carries 16 marks.	uestions answer any FIVE Ques	
Q.1	Choose the correct or the best a	en, may be suitably assumed and stall alternative in the following:	(2×10)
	a. An ideal voltage source is that which has an internal resistance		ohms.
	(A) zero(C) 1 Mega	(B) one(D) Infinite	
	b. The Inverse Laplace Transform	m of $\frac{2}{(s+1)}$ is	
	(A) $2(t+1)$	(B) $2e^{-2t}$	
	(C) e^{-2t}	(B) $2e^{-2t}$ (D) $2e^{-t}$	
	c parameters are widely used in transmission line		
	(A) Z-parameter(C) ABCD-parameter	(B) Y-parameter(D) h-parameter	
	d. VSWR on short circuited loss less device is		
	(A) 0 (C) 1	(B) ∞ (D) -1	
	e. A parallel resonant circuit can be used		
	(A) as a high impedance(C) both (A) & (B)	(B) to reject small band of free(D) to amplify certain frequen	-

(A) 1

(B) -1

f. A transmission line is terminated in a load equal to its characteristic impedance.

 (\mathbf{C}) 0

The reflection co-efficient is __

(D) ∞

Code: DE57

Student Bounty.com Subject: NETWORKS AND TRANSMISSIO

- g. Double stub matching eliminates standing waves on the __
 - (A) source side of the left stub
- **(B)** load side of the right stub
- (C) both sides of the stub
- (**D**) in between the two stubs
- h. One Neper is equal to
 - (A) 0.8686 dB

(B) 8.686 dB

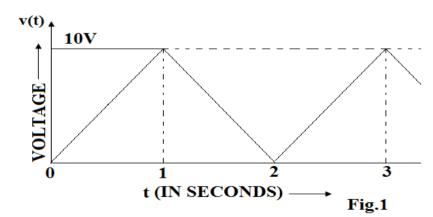
(C) 0.6930 dB

- **(D)** 3 dB
- i. A Smith Chart is used for solving problems in _____
 - (A) radio wave propagation
- (B) transmission line
- (C) antenna systems
- **(D)** power transfer problems
- j. The attenuator where series arm R_A is usually made equal to characteristic impedance is a _____
 - (A) symmetrical T attenuator
- **(B)** symmetrical π attenuator
- (C) bridged T attenuator
- (**D**) lattice T attenuator

Answer any FIVE Questions out of EIGHT Questions. Each question carries 16 marks.

- **Q.2** a. Classify the various types of network elements and explain each of them with examples. **(8)**
 - b. To a $2\mu F$ condenser is applied a voltage v(t) as shown in Fig.1. Find:
 - (i) the current during time t = 0 to t = 1 second.
 - (ii) charge accumulated across the condenser at t = 1 second.
 - (iii) power in the condenser at t = 1 second
 - (iv) energy stored in the condenser at t = 1 second.

(8)



Q.3 a. Discuss the advantages of Laplace Transform method over classical method?

(5)

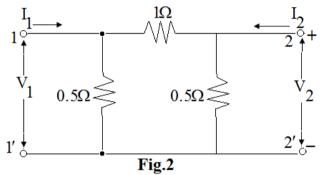
- b. Find Laplace Transform of:
 - (i) Unit Impulse function
- (ii) Unit ramp function
- **(6)**

Code: DE57 Subject: NETWORKS AND TRANSMISSIO

- c. Find the convolution integral when $f_1(t) = e^{-at}u(t)$ and $f_2(t) = tu(t)$, using Laplace transform.
- Q.4 a. Apply Routh-Hurwitz criterion to check the stability of system whose characteristic equation is given by $s^5 + s^4 + 4s^3 + 24s^2 + 3s + 63 = 0$. Also determine the number of roots
 - (i) with positive real parts
 - (ii) with zero real parts
 - (iii) with negative real parts

(9)

b. Obtain the ABCD Parameters of the network shown in Fig.2 and verify that the circuit is symmetrical and reciprocal. (7)



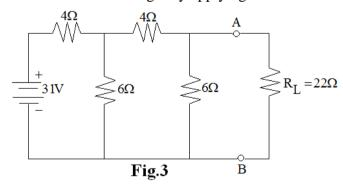
- Q.5 a. The voltage applied to a series RLC circuit is 0.85V. The Q of the inductor coil is 50 and the value of the capacitor is 320 pF. The resonant frequency of the circuit is 175 KHz. Find:
 - (i) the value of inductance
 - (ii) the value of resistance
 - (iii) the voltage across capacitor

(6)

b. Compare the frequency response curve of an amplifier with single and double tuned circuits and discuss the use of double tuned circuits in Radio Receivers.

(10)

Q.6 a. State Thevenin's Theorem and find the current flowing through the load resistor 22Ω in the circuit shown in Fig.3 by applying Thevenin's theorem. (8)

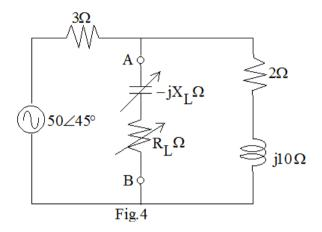


b. In the network shown in Fig.4, the load connected across terminals AB consists of a variable resistance, R_L and a capacitive reactance X_L which may vary from 2Ω to 8Ω . Determine:

Code: DE57 Subject: NETWORKS AND TRANSMISSIO

- (i) the value of R_L and X_L which result in maximum power transfer
- (ii) the maximum power delivered to the load.





Q.7 a. The primary constants of a transmission line per loop kilometre are $R=196\Omega, C=0.09\mu F, L=0.71mH \ \ and \ \ leakage \ \ conductance \ \ is \ negligible.$

Calculate the secondary constants at a frequency of
$$\left(\frac{5,000}{2\pi}\right)$$
 Hz. (6)

- b. An underground cable has $Z_o=400\angle-40^\circ, \alpha=0.079$ neper/Km and $\beta=0.084$ radians/Km. If the receiving end current $I_R=0.005\angle-190^\circ$ and the line is terminated by an impedance $Z_R=600\angle-20^\circ$, calculate:
 - (i) the reflection coefficient
 - (ii) voltage in the line at a distance of 10 Km from the receiving end
 - (iii) current in the line at a distance of 10 Km from the receiving end (10)
- Q.8 a. What is meant by quarter wave transformer? Why is it also called as impedance inverter? Discuss its applications in transmission lines. (10)
 - b. The VSWR measured on UHF transmission line working at a frequency of 300 MHz is found to be 2. If the distance between load and voltage minimum is 0.8 metre, calculate the value of load impedance. (6)
- Q.9 a. Design an m-derived T-section low pass filter having cut-off frequency $f_c = 1000 Hz$, design impedance $R_K = 600 \Omega$ and frequency of infinite attenuation $f_{\infty} = 1050 Hz$.
 - b. Write short notes on:
 - (i) Asymmetrical T-attenuator
 - (ii) Asymmetrical L-attenuator

(8)